RISK IDENTIFICATION THE LEARNER'S JOURNEY Muriel Barnier **Global HSE Training & Communications Manager** 6 Schlumberger



It's about THEM It's about making Safety personal, relevant, simple...and even fun



SECTION 1.0 RISK ASSESSMENT PROCEDURE. 1.1 Overview 8. 1.2 Detailed Guide 9. 1.2.1 STEP 1 - Evaluating Country Driving Risk 9. 1.2.2 STEP 2 - Categorizing Field and Non-Field Drivers. 1.2.3 STEP 3 – Performing Operational Risk Assessment. SECTION 2.0 IMPLEMENTATION OF FUNDAMENTAL CONTROLS. 2.1 Seatbelts. 2.1.1 Seat Belts – Buses. 2.1.2 Sleeper Berth Restraint Systems. 2.1.3 Seat Belts – Children. 2.1.4 Seat Belts – Personal Vehicles. 2.1.5 Responsibilities. 2.2 Telephones and other Network Enabled Devices. 2.2.1 Responsibilities. 2.3 Driver Fitness. 2.3.1 Medical Fitness. 2.3.2 Eyesight. 2.3.3 Fatigue Management. 2.3.4 Substance Abuse. 2.3.5 Responsibilities. 2.4 Driver Training and Qualification. 2.4.1 Driver Trainer Levels and Certification requirements. 2.4.2 Schlumberger Driver Training Requirements. 2.4.3 Commentary Drive Frequency Requirements. 2.4.4 Reassignments and Schlumberger Visitors. 2.4.5 Responsibilities. 2.5 Journey Management. 2.5.1 Journey (Trip) Management. 2.5.2 Convoying. 2.5.3 Responsibilities. 2.6 Driver Improvement Monitoring. 2.6.1 Responsibilities. 2.7 Vehicle Specification and Safety Equipment. 2.7.1 Cruise Control. 2.7.2 Window Tir age Minimization Devices. 2.7.4 Vehicle Camera and Parking Sensor. 2.7.5 Responsibilities. SECTION 3.0 Key Message 1 election and Review. 3.1.1 Initial Driver Selection. 3.1.2 Periodic Driver Performance Review. 3.1.3 Required SUPPLEMENTARY DRIVING C Behaviors. 3.1.4 Responsibilities. 3.2 Unauthorized Passengers. 3.2.1 Field. 3.2.2 Non- Field. 3.3 Parking. 3.4 Visibility. 3.5 Vehicle Load Security. 3.6 Utility Trailer and

Towing. 3.7 Schlumberger Vehicle Use and Approved Drivers. 3.8 Mixed Schlumberger work related and private use vehicles. 3.9 Land T ring and Key Message 3 Journey Management Procedure. 3.10 Driving and Journey Management for Freight Forwarders and Secondary Land Transport Contract ons. SECTION 4.0 DRIVING AND JOURNEY MANAGEMENT. SECTION 5.0 DRIVING SAFETY CARDS. 5.1 Driving Safety Card. 5.2 Driver Safety Card. SECTION 6.0 COMPLIANCE MONITORING AND EXEMPTION. 6.1 Monitoring Compliance. 6.2 Responsibilities. SECTION 7.0 REFERENCES. 7.1 Normative References (required reference documents) 7.2 Informative References . SECTION 8.0 APPENDICES . Appendix A: Definitions 78. Appendix B: Acronyms used in this B.O.O.K. Appendix C: Driver Fitness (Medical conditions and Medication). Appendix D: Driver Trainer / Assessor Levels and Certification Requirements. Appendix E: Driving Training for hsibilities. Appendix G: Driver Improvement Monitor Specifications and Employees and Drivers. Appendix F: Operations / Journey Management Settings. Appendix H: Vehicle Features and Safety Equipment. Appendix Key Message 6 ine. Appendix J: Rollover Damage Minimization Devices (RDMD) and Rollover es. Appendix K: Driver Performance Review. Example Juver onts System. Appendix L: Load Security. Appendix M: Utility Trailer and Key Message 5 Towing S N: LTC Driving and Journey Management Procedure. Appendix S: Segment Appendices. S1 – Western Geco. S2 – Wireline. S3 – Well Services. 54 – Segment. List or Figures. Figure 1 Risk Assessment Procedure and documentation of controls. Figure 2 Country Driving Risk Assessment. Figure 3 Country Driving Risk Evaluation Criteria. Figure 4 Example WHO Country Profile. Figure 5 Driving Risk Evaluation template. Figure 6 QUEST - Country Driving Risk Assessment

upload page. Figure 7 QUEST - Country Driving Risk Assessment as it appears in final C-JMP. Figure 8 MAP - example of Non-Field Georgener Figure 9 Guide for basic Schlumberger driver training content. Figure 10 Commentary Drive decision tree. Figure 11 Journey (Trip) Management Kev Message 4 entry screen. Figure 14 QUEST field requirement information. Figure 15 Driving Safety Card. Figure 16 Example of local Safety Card. Figure 17 Driver (Passport) Safety

birth use according to country driving risk level. T


e 1 Hazard categories for operational driving risk assessment. Table 2 Permissibility of sleeper

Key Message 2 ving – 16 hours rule. Table 4 Recertification of driver training (DT 2.2) according to CDRL. Table 5 Trip management implementation according to CDR. Table 6 Specification of Driver improvement monitors by vehicle category according to CDRL. Table 7 Permissibility of

hanced). Figure 13 QUEST

v information for Driving

cruise control according to CDRL. Table 8 Minimum driver selection criteria according to CDRL. Table 9 Required Driver Behaviors. Table 10 HSE event reporting for mixed use private and Schlumberger business use vehicles. Table 11 Bridging Documents, SLB, STD - OGP 365 125




THE LEARNER'S JOURNEY





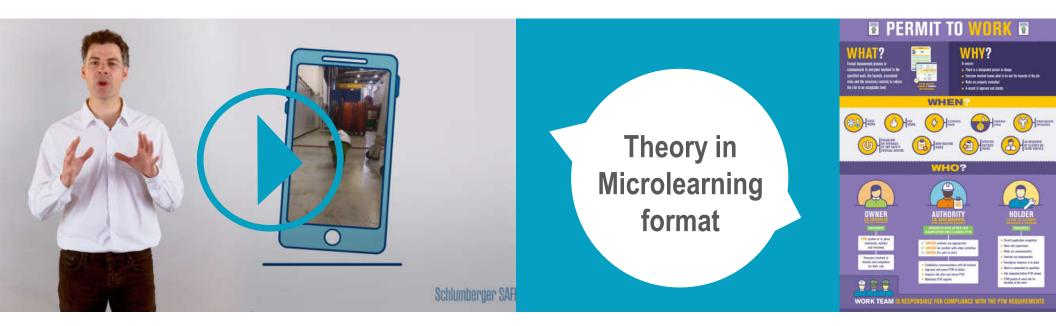






Schlumberger

FLIPPED CLASSROOM CONCEPT







Schlumberger

THE LEARNER'S JOURNEY

SPACED LEARNING

HSE STANDARDS



HSE COMMUNICATIONS & HSE LEADERSHIP









VIRTUAL REALITY DEMO



It's about making Safety personal, relevant, simple...and even fun

Schlumberger