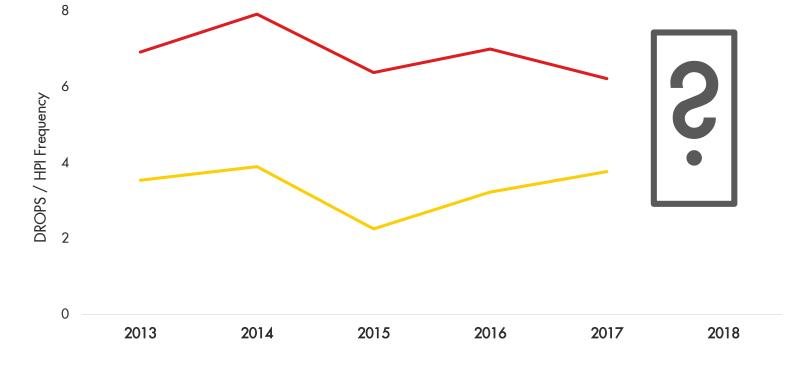


Case for Action

High Potential & Drops Incident Frequency

-DROPS



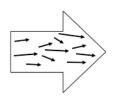
Reflections

- Inconsistent HSSE performance
- Lacking a systematic approach to HSSE management
- Elements, but lacking framework
- Ownership/culture lacking with people doing the work

Move from working like this:

To working like this:





Assist & Assure Program - ASSIST

Transition to Work



Goal Zero Supervision NO HARM.

Supervise effectively - before, during and after

- Praise the positive/correct the negative
- Check back to ensure understanding and working safely
- Lead by example
- Pay attention to new and third party employees

Step 7 Safe Work Process

STEP 7 SAFE WORK PROCESS "STARTING WORK IS NOT STEP #1"

1	PLAN	WORK INSTRUCTION + HAZARD ASSESSMENT		
2	COMMUNICATE	TOOLBOX QUIZ (USE TBT PROMPT) PERSONAL & PROCESS SAFETY* CHANGE MANAGEMENT & MOC		
3	CHECK EQUIPMENT	CERTIFIED/RATED/TESTED FIT FOR PURPOSE / CALIBRATED NO DAMAGE / BACK UP READY		
4	PREPARE AREA	FLAT & LEVEL, HOUSEKEEPING RED ZONES, WARDEN, PERMISSION SIMOPS? ABOVE/BELOW/BESIDE?		
5	CONTROL ENERGY	ISOLATE (LOCK OUT, TAG OUT & TEST) DRAIN STORED ENERGY (GAUGE?) LINE OF FIRE / ESCAPE ROUTE		
6	FINAL CHECK	100% READY TO GO CONTINGENCIES IN PLACE WALK THE LINE WITH P&ID		
7	START WORK	COMPLY/INTERVENE/RESPECT FOLLOW THE LIFE SAVING RULES WELL BARRIERS/MOC/STOP THE JOB HANDS FREE/ RED ZONES/ CHANGE		

After Action Review

"STARTING WORK IS STEP NUMBER 7"

* What are we doing? What are the hazards & controls? What could go wrong? What would we do? What if this happens? What if that happens? What are our barriers? What would you stop the job for? What change do we have today? What worries you?

















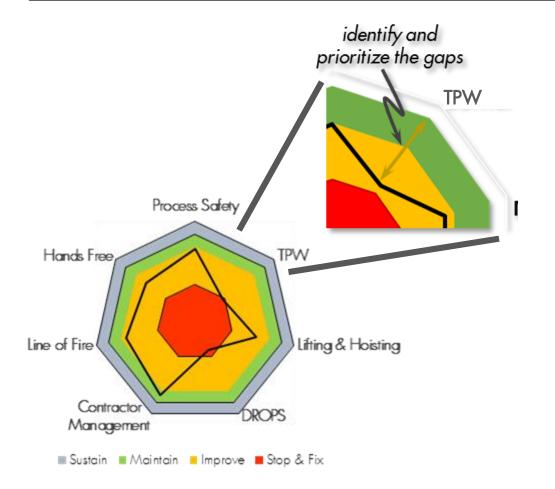






Assist & Assure Program - ASSURE

Roseplot: Identify Gaps in Focus Areas



Example Roseplot Questions

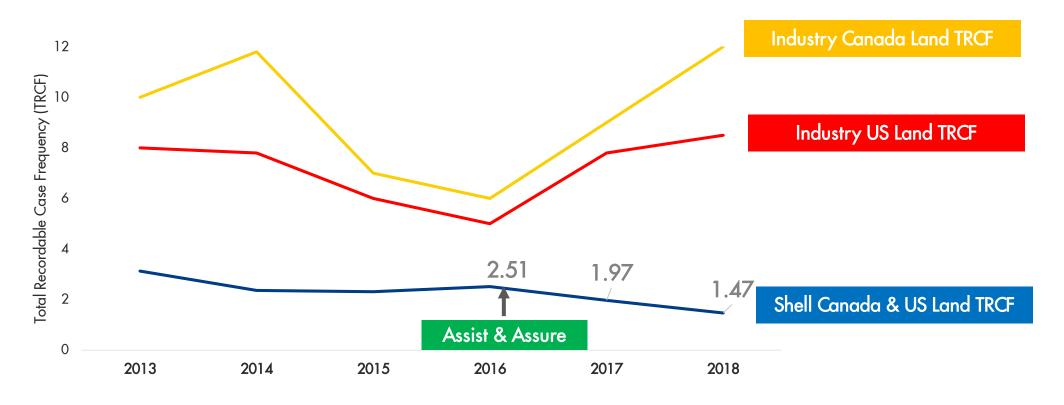
Topic	Question	Score
DROPs	 Do supervisors understand the DROPS principles? (1 point) Do supervisors intervene as required? (1 point) Are DROPs issues raised at Hazard Hunts, Inspections and/or Audits and actions are tracked to completion? (2 points) 	1.5
Hands Free	 Are Hands Free tools available on site and being used? (1 point) Is safe hand placement on equipment clearly, visually identified? (1 points) Are correct gloves being used for the task? (1 point) 	3

Assist & Assure - Step 7 Process Video



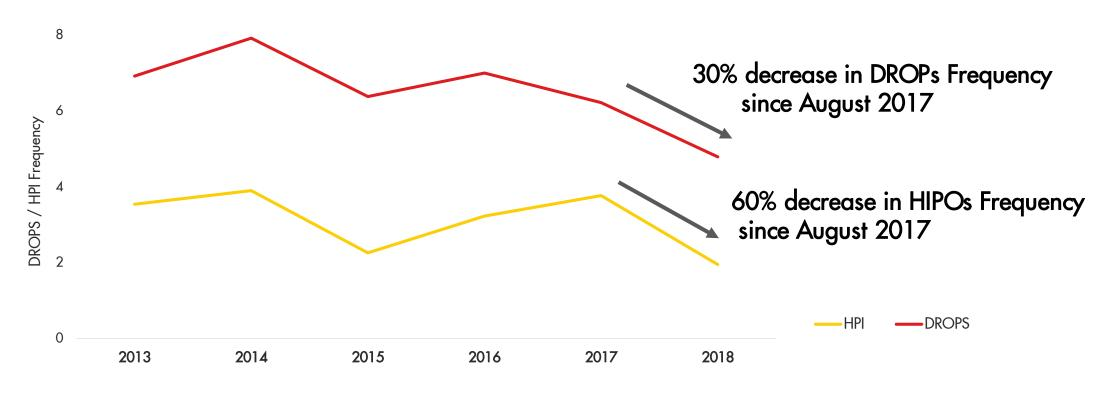
2018 HSSE Performance - TRCF

Total Recordable Case Frequency



2018 HSSE Performance - DROPs & HIPOs Frequency





Why does Assist & Assure work?

- A leadership program that delivers safety benefits
- Improved safety and operational performance due to readiness for the task
- Creates ownership at the site, for the site: Step 7 is a pause in the operation at the point of work, by the people doing the work to re-evaluate if the job can be done safely
- Increases engagement with a conversation using a checklist
- Simplifies focus by looking at common elements
- Consistency across basins, and countries we are speaking the same HSSE language

